







What you should always arrange

1 Visit MijnPPF

- Check your personal details and your partner's details
- Check your current pension situation in the Pension Planner
- Consider what your future income and expenses will be

This is important to be able to make choices that suit your situation in the future. To find out how to do this, see > Chapter 1

2 Confirm your pension choices

- · Retain of exchange your survivor's pension?
- Consider a bridging pension
- Consider 'first more and later less' pension

This is important so you will receive a pension that suits your personal situation. To find out how to do this, see > Chapter 2

3 Your first pension payment

- Indicate whether you want payroll tax credit to be applied
- Donate money to the Dutch Cancer Society KWF?
- Or become a member of one of the associations of Philips retirees?

To find out how to do this, and what we also withhold from your gross pension, see > Chapter 3

•

Action! View the implications of your choices In the Pension Planner and send the summary to us within six weeks before the date on which your pension takes effect.





What is important to make pension choices



What if something changes in your situation in the future?

> Future changes



From information pack to first pension payment

> Basic information

What is important for your first pension payment



Retirement: basic information

You will soon be retiring and receiving your pension. It is not only your everyday life that is going to change. Your financial situation will be different too. Before you receive your first pension payment you can make a number of choices that affect the amount of your pension. At Philips Pensioenfonds we understand how complicated it can be to obtain clarity regarding your pension situation.

The information in this e-brochure is designed to help you in this regard. You can read more about the choices you can make and the steps towards your first pension payment.

Do you have any questions or would you like to look at your situation with us? Then make an appointment for a video call or a meeting with our Customer Service Desk.

Make an appointment **⊙**





Important information if you earn more than € 137,800

In the flex plan you accrue pension benefits up to an income of € 137,800. If you have an income above € 137,800 you may have saved for additional pension benefits via the voluntary net pension plan with Centraal Beheer PPI. This booklet deals only with the pension that you have accrued in the flex (ES) pension of Philips Pensioenfonds.

Find out more about the net pension plan

Visit > www.centraalbeheerppi.nl/en or contact Centraal Beheer PPI at centraalbeheerppi@achmea.nl or by calling +31 (0)20 - 591 42 42 (business days).





From information pack to first pension payment

You have received the letter to apply for your pension because you will soon be retiring. You can now enter your final choices regarding your pension in the Pension Planner. You can read more about your options in this e-brochure.

We first need from you the summary of your choices and a number of forms. We can then grant your pension and you will receive your first pension payment. In this chapter you can read, step by step, what further information you will receive. You will also find out how we calculate your net pension. Finally you will find information about the payment of your pension income in this e-brochure.



Action! Fill in your bank account number on the form 'Pension Application' which can be found in the Pension Planner. Your pension income will be paid into this account.



Important if you no longer accrue pension with us

If you are no longer employed by Philips, Signify or Versuni, your situation may be different to that of an employee. Although you accrued pension benefits with Philips Pensioenfonds during your employment, once you left the company your pension accrual with Philips Pensioenfonds ceased. The pension already accrued, which you have retained, was left with Philips Pensioenfonds.

Is this the case with you?

Then read the information intended for you, which can be recognized by the logo at the top left.

Please note! If your employment ended due to occupational disability, there may be different arrangements for your pension. At >philipspensioenfonds.nl/en/incapacitated you can see exactly what applies to you.

What happens before you receive your first pension payment?

- Philips Pensioenfonds calculates your pension
 Once we have received the form 'Pension Application', we calculate the amount of your pension.
- You will receive a letter of confirmation
 We process your choices in our administration. Within 15 business days, we will send you a letter of confirmation of the moment of retirement.
- You will receive a pension statement

 Around the time of your first pension payment you will receive a pension statement.

 Thereafter you will receive a detailed pension statement digitally in MijnPPF every month. If the net amount for a particular month has changed by more than € 0.01 compared with the net amount for the previous month, you will also receive a notification. The statement is showing:
 - · what your gross pension is;
 - · what is deducted from your gross pension;
 - the net amount that you will receive.

If you want to know exactly what your pension statement contains, go to >philipspensioenfonds.nl/en/withholdings



4 Your first pension payment

Your pension is paid in advance on the first working day of the month. The time at which your pension is paid into your bank account varies according to the bank. An overview of the payment dates can be found at >philipspensioenfonds.nl/en/paymentdates and in the magazine Generaties.


Please note! As a retiree you do not get separate holiday pay. Holiday pay is included in your monthly pension.

5 Settlement of variable elements of income

Your pension may change after the first payments. If you are retiring directly after active employment we may receive a settlement of your variable income from your payroll department. This income counts towards your pension accrual. We do not receive this settlement until you retire. After we have received the settlement and processed it in our administration, we will inform you about this. This can take several months.



Please note! The information provided above on the settlement of variable elements of income (point 5) does not apply to you. Your employment has already ended, so no settlement of variable income takes place.



Visit MijnPPF





What you should always arrange

Check your personal details and your partner's details

Go to 'My details' in MijnPPF, where if necessary you can also change your details. If your partner's details are incorrect, fill in the 'Partner registration' form and send it to us. You can download the form from > philipspensioenfonds.nl/en/downloads

Check your current pension situation and collect financial information

In the Pension Planner in MijnPPF you will find your current pension situation. Also collect financial information about your expected future income and expenses.

Go to MijnPPF





Tip! If you have also accrued pension benefits elsewhere and have not transferred them to Philips Pensioenfonds, go to >mijnpensioenoverzicht.nl for a complete overview. We do not have the information concerning your other pensions.

Visit MijnPPF

In MijnPPF you will find your personal details and your current pension situation. Here you can also access the Pension Planner to apply for your pension and to make choices regarding your pension. Log on at >philipspensioenfonds.nl/en/mijnppf using your DigiD or another EU-approved electronic identification. Please note! Once you have retired you will no longer have access to the Pension Planner. You will retain access to MijnPPF.

Check your personal details and your partner's details

Go to 'My details' in MijnPPF, where if necessary you can also change your details. It is important that we can reach you when you have retired. Therefore, make sure that you have your private email address with your details.

It is also important that the information about your potential partner is correct. This is important because of the payment of the survivor's pension. Are your partner's details incorrect? Fill in the 'Partner registration' form and send it to us. You can download the form from > philipspensioenfonds.nl/en/downloads

Check your current pension situation and collect financial information

Only with the right information can you make pension choices that fit your personal situation. That is why, in addition to information about your pension at Philips Pensioenfonds, it is important to also collect financial information about your expected other income and future expenses.



Confirm your pension choices





What is important to make pension choices

Enter your choices on the 'Pension Application' form

In the Pension Planner in MijnPPF you can enter your choices and view the implications for your pension.

Once you have made your choices you can finalize your pension application by printing, completing and signing the summary of your choices and sending it to us <u>within six weeks</u> before the date on which your pension takes effect.

Please note! If necessary, also ensure that your partner signs the summary and send it together with a copy of your partner's identity document.

Go to MijnPPF

\ominus

Option 1: Retain or exchange survivor's pension

You have accrued a survivor's pension, which your partner will receive after your death. You are also allowed, however, to exchange your survivor's pension for a higher retirement pension. This is explained below.

Is this option relevant to you?

If you do not have a partner, then there is nobody who qualifies for the survivor's pension. In that case we automatically exchange the survivor's pension for additional retirement pension. You do not have to take any action yourself.

If you do have a partner, you should read the following information carefully.

What is the amount of your survivor's pension?

You can see the amount of your survivor's pension in the Pension Planner, where you can also easily calculate what the implications of each choice are for the amount of retirement pension you will receive and for your partner's survivor's pension.



Please note! Is there no partner registered under 'My details' in MijnPPF and you do have a partner? Then it is important to register your partner. Fill in the 'Partner registration' form and send it to us. You can download this form from >philipspensioenfonds.nl/en/downloads



What are your options?

If you have a partner and this partner is registered with Philips Pensioenfonds, you have the following options:

- 1. You can retain the survivor's pension for your partner. This is the default option in the Pension Planner.
- 2. You can exchange (trade in) all or part of your partner's survivor's pension for a higher retirement pension for yourself.

Option 1: Retain the full survivor's pension

If you wish to retain the full survivor's pension, you do not have to alter anything and your partner does not have to sign the summary of your choices.

Option 2: Not retain or retain only part of the survivor's pension

If you wish to trade in all or part of the survivor's pension for a higher retirement pension, view your options in the Pension Planner. Here you can indicate how much of the survivor's pension you wish to trade in for retirement pension (and hence what proportion you wish to retain for your partner). You can opt for one of the following percentages:

- You trade in 25% of your survivor's pension (and thus retain 75%).
- You trade in **50**% of your survivor's pension (and thus retain 50%).
- You trade in **75**% of your survivor's pension (and thus retain 25%).
- You trade in the full survivor's pension (100%) (and thus do not have a survivor's pension).

Please note! The choice regarding your survivor's

pension can only be made once. It is irreversible.

You cannot change it later.



Action! Check in MijnPPF that your partner's personal details are correct and indicate in the Pension Planner whether you wish to retain or trade in the survivor's pension.

Your partner also has to give his/her consent to the choice that you make, because this choice affects his/her financial situation after your death. For this reason your partner also has to sign the summary of your choices in the Pension Planner and attach a copy of his/her identity document.

You cannot trade in an extraordinary survivor's pension

Have you been divorced in the past? Then your ex-partner is entitled to the survivor's pension that was built up until the end of your relationship. We call this 'extraordinary survivor's pension'. Your ex-partner will receive this special survivor's pension if you die. An extraordinary survivor's pension cannot be traded in for additional retirement pension.

Considerations affecting your choice

How do you decide whether or not to trade in the survivor's pension for additional retirement pension? It is not an easy choice. The following considerations should always be borne in mind:

- Does your partner have his/her own income or his/her own pension? Will he/she be able to live on this income after your death?
- Have your made your own provision for an income for your partner after your death?
 For example, with a term life insurance policy taken out with an insurer?
- Will your partner need less income? For example, because the mortgage will largely be paid off after your death?
- What is your and your partner's state of health at the time when you retire?

Option 2: Bridging pension

You will soon be receiving a retirement pension. As well as your retirement pension from Philips Pensioenfonds you will receive a state pension (AOW). Are you retiring before you reach the state pension age? The flex pension enables you to arrange a bridging pension.



Tip! Want to find out at what age you are eligible? Visit > svb.nl/en/aow-pension

Is this option relevant to you?

You can only opt for a bridging pension if you retire before you reach the state pension (AOW) age. Are you retiring on or after your AOW age? In that case, you do not have to read this information. Also when you receive a disability pension, it is not possible to opt for a bridging pension.

What is a bridging pension?

A bridging pension is a temporary extra pension. If you opt for the bridging pension you receive it together with the retirement pension if you retire before the state pension (AOW) retirement age. In this way your total gross income remains almost the same in the period when you do not yet qualify for the state pension (AOW) as it is later. You can opt for different amounts of bridging pension.

If your state retirement age changes after you have started drawing your pension, you have the option of changing your bridging pension to continue until your new state retirement age.

What are your options?

You have the once-only opportunity to trade in part of your retirement pension for a bridging pension which takes effect at retirement age and ends when you reach the AOW age. The amount of the bridging pension is based on the AOW amounts applicable to you. This depends on your personal situation. For example, whether you are single or married. The amount of your AOW pension also depends on the number of years that you have lived and/or worked in the Netherlands.

AOW pension in the Pension Planner

The Pension Planner shows you your AOW pension in the graph on the screen with your choices. In the Pension Planner, Philips Pensioenfonds only takes account of whether you qualify for an AOW pension for married persons or an AOW pension for single persons, based on the details known to us. No account is taken of any reductions due to living and/ or working outside the Netherlands. Your actual AOW pension may therefore differ from the amounts shown in the Pension Planner. The AOW amounts applicable to you can be found at >mijnpensioenoverzicht.nl

You should note that the AOW pension does not change as a result of the choices that you make in the Pension Planner.



Action! Are you retiring before your AOW age and you want a bridging pension?
Then you can see your options in the Pension Planner and indicate your choice.



Amount of the bridging pension

You can match the amount of the bridging pension to the amount of your AOW pension. You can choose one of four options in the Pension Planner:

- 1. a bridging pension equal to the AOW pension for married persons without the portion for the partner;
- 2. a bridging pension equal to the AOW pension for single persons;
- 3. a bridging pension equal to the AOW pension for married persons with the portion for the partner;
- 4. no bridging pension, because—for example—you have another source of income.

The government resets the level of the state pension (AOW) every six months. The level of your bridging pension is derived from the state pension applicable to you on your retirement date. This amount is not reset subsequently.


Considerations affecting your choice

What amount of bridging pension should you opt for? The following considerations should always be borne in mind:

- Do you need extra income until your state pension (AOW) age?
- Have you no need for more income until your AOW age? For example, because your partner is still working?
- Do you have another source of income until your AOW age?
- How much state pension (AOW) do you receive? Find out at >svb.nl/en/aow-pension

How does your choice affect your pension?

If you opt for a bridging pension, the total pension income will be higher up to your AOW age. However, your pension after your AOW age will be lower, as you will already have received part of your total pension before your AOW age. If you have made arrangements for a survivor's pension for your partner, that survivor's pension will not be affected by your decision to draw a bridging pension. Only your retirement pension is affected.





Option 3: First more and later less pension

When you retire you can also opt for the high-low arrangement, which enables you to match your retirement pension to your personal requirements.

What is the high-low arrangement?

The high-low arrangement means that you have a higher pension up to a certain age and a lower pension in later years.

What are your options?

In the Pension Planner you can choose up to what age you wish to receive a higher pension. You can choose either the AOW age or the age of 72. This is what we call the high-low age. At the same time there are three options for the level of the retirement pension. By law the lowest pension must not be lower than 75% of the highest pension.

- 1. The lowest pension is **75**% of the highest pension.
- 2. The lowest pension is **82**% of the highest pension.
- 3. The lowest pension is **90**% of the highest pension.

Considerations affecting your choice

If you opt for the high-low arrangement, the following considerations should always be borne in mind:

Will you have extra expenses in the first years after retirement? For example, because
you wish to travel, you have children who are still in full-time education, or you have
high mortgage repayments?

Please note! The choice regarding the high-low

You cannot change it later.

arrangement can only be made once. It is irreversible.

Action! Choose in the Pension Planner whether or not you wish to make use of the high-low arrangement. If you do, indicate up to what age you want to receive a higher pension and by what percentage the higher and the lower pension should differ.

- Will you have a lower income in the first years of retirement for example because you
 have a younger partner who does not have his/her own income?
- Do you want your net pension to be approximately the same before and after your AOW
 age? In that case you can receive a higher gross pension up to your AOW age. After
 AOW age the deductions from your pension are lower because of different tax rates.

How does this affect you pension?

If you opt for the high-low arrangement, then up to your AOW age or up to the age of 72 you will receive a higher pension than in the years thereafter. The more retirement pension you receive before the chosen high-low age, the lower your pension will be after this age. If you have a survivor's pension for your partner, this will not change as a result of opting for the high-low arrangement. Only your retirement pension is affected.

Option 4: Part-time retirement

You can also choose to retire part-time. You will then work less hours before your full retirement, while your pension will already partially start.

You cannot make calculations for the part-time retirement option in the Pension Planner.

Do you require information about the consequences for the amount of your pension if you choose part-time retirement? Then contact our Service Desk.



Your first pension payment





What is important for your first pension payment

- Indicate whether you want the payroll tax credit to be applied
 The payroll tax credit can only be applied to one income.
- Do you wish to donate to the Dutch Cancer Society KWF?
 Fill in the form 'Dutch Cancer Society KWF' and send it together with the summary.
- Become a member of one of the associations of Philips retirees?

 When registering, indicate that you want your fee to be deducted from your pension.

Deductions from your pension income

Philips Pensioenfonds withholds a number of amounts from your gross pension, namely:

- · payroll tax and social insurance contributions;
- income-dependent contribution under the Dutch Healthcare Insurance Act (Zvw);
- · donation to Dutch Cancer Society KWF (if you so choose);
- · contribution to association of Philips retirees (if you so choose);
- premium for ANW shortfall insurance (if you have taken out this insurance).

More detailed information about these deductions is provided in this chapter.

Payroll tax and social insurance contributions

Payroll tax and social insurance contributions are deducted from your pension. If you have already reached your AOW age, you pay less payroll tax and social insurance contributions. The higher your pension, the more payroll tax and social insurance contributions you pay. There are three different tax brackets, each with its own tax rate. The current rates for payroll tax and social insurance contributions and for payroll tax credit can be found at > philipspensioenfonds.nl/en/withholdings



Payroll tax credit

Everyone in the Netherlands is entitled to a reduction in the amount of payroll tax payable by them. This is called a payroll tax credit, which is the collective term for several tax credits that we can apply to your pension. The payroll tax credit can consist of things such as a general tax credit and an old-age tax credit. We only apply the general tax credit to your pension.

For most people who are in employment, the payroll tax credit is applied to the salary. Most people who have reached the state pension (AOW) age have the payroll tax credit applied to the AOW pension. You can, however, have the payroll tax credit applied to the pension that you receive from Philips Pensioenfonds. But it can only be applied to one income. It is best to apply the tax credit to whichever income is highest.



Action! Indicate on the 'Pension Application' form whether you want the payroll tax credit to be applied to your pension. You will find this form in the Pension Planner. Payroll tax and social insurance contributions are calculated in respect of your entire pension. The payroll tax credit is deducted from that amount. What is left over is the payroll tax and social insurance contributions payable by you.

Income-dependent 'Zorgverzekeringswet' (Zvw) contribution

Every month, we withhold contributions under the Dutch Healthcare Insurance Act from your pension. These contributions are income-linked. To find out the current percentage, go to >philipspensioenfonds.nl/en/withholdings



Tip! For questions about the statutory contribution under the Dutch Healthcare Insurance Act, go to the tax authorities website (in Dutch): > belastingdienst.nl

Donation to Dutch Cancer Society KWF

Every year, thanks to the donations of retirees, Philips Pensioenfonds gives approximately € 100,000 to the Dutch Cancer Society KWF.

If you wish to make a donation too you will find the form 'Donation to Dutch Cancer Society KWF' in the information pack; it can also be downloaded from our website. It does not have to be a large amount. You can donate as little as € 0.25, € 0.50 or € 1 per month, or of course a larger amount. Go to >kwf.nl/en for more information about KWF.





Association of Philips retirees

If you become a member of one of the associations of Philips retirees, you can have your membership fee withheld from your pension. You can indicate this to the association when you register as a member. At > federatie.nl there is a list of all the associations and their contact details.

ANW shortfall insurance when you retire

You may have taken out ANW shortfall insurance with Philips Pensioenfonds. This is an insurance policy that provides extra income for your partner after your death. This is extra income in addition to the survivor's pension. Your partner receives this income until he/she reaches the AOW age. If you have a younger partner, you can let the ANW shortfall insurance continue. Shortly before you reach the AOW age you will receive a letter from Philips Pensioenfonds stating how you can continue the insurance and what premium you will have to pay from that timet.

Indexation of your pension

Every year, we try to raise your pension to reflect rising prices. This is our ambition, as described in our indexation policy. However, this indexation is not an automatic given. Every year, the Board of Trustees decides whether your pension can be increased, and if so by how much. Whether or not we can realise our ambition depends on what the law permits, based on our financial health. Another factor is that we want to be in a solid financial position in 2026 when we switch to the new pension system. The indexation needs to be prudent with that in mind too.

To find out more, visit > philipspensioenfonds.nl/en/indexationpolicy

Do you receive unemployment benefit (WW)?

If you receive unemployment benefit, you are obliged to notify the benefits agency UWV that you are going to receive a pension from Philips Pensioenfonds. It is possible that the level of unemployment benefit will be reduced.

Do you receive occupational disability benefit (WAO or WIA)?

Receiving WAO or WIA disability benefit does not affect your pension.

Additional income tax assessment

Once you have reached the retirement age for the state pension (AOW) you receive not only your pension from Philips Pensioenfonds, but also a state pension from the Social Insurance Bank (SVB). You pay tax separately on these two sources of income. When you file your income tax return, the tax authorities combine your sources of income. A part of your income might be taxed at a higher rate. If that is the case, you will get an additional income tax assessment from the tax authorities. You should make allowance for this.

Annual income statement

When you file your tax return, you need the tax information presented on your annual income statement. This statement is issued every year in January. Your annual income statement shows how much pension you received during the previous year.

Pension overview

Your pension overview is issued once a year. It shows how much pension you will receive during the current year. It also provides information about any increases in your pension.



Future changes

This booklet contains the minimum information that you need when you retire. We describe below what you have to do if your personal circumstances change and where you can obtain further information.

Your bank details change

If your bank details change, you can enter the changes in MijnPPF under 'My details'. Go to > philipspensioenfonds.nl/en/mijnppf and log on with your DigiD or other EU-approved identification.

Go to MijnPPF



You move to a different address

You move within the Netherlands

If you change address within the Netherlands, we automatically obtain your new address from the municipality concerned. So you do not have to notify us of a change of address.

You change address abroad or move abroad

If you change address abroad or move abroad, send us a signed request yourself with your new home address. You can share this document safely in MijnPPF via 'Send a document'. You can either send the request to us as an attachment to an email or by post.

Moving abroad may affect the level of your pension. For more information about this, go to our website, where you can also download the booklet 'Receiving a pension abroad'.

Not resident in the Netherlands

If you live outside the Netherlands, we ask you to provide us your 'Certificate of Life' each year. First we check if you are known to a Dutch institution that is affiliated with the Non-residents Records Database (Register Niet Ingezetenen, RNI). Then you do not need to send us a 'Life Certificate'. We will notify you about it.

Are you not known in the RNI? Then we ask you each year to provide us your 'Certificate of Life'. In that way, we know you are still alive. You can submit your 'Life Certificate' digitally via an app or via a form. If you opt for the form, have it completed by an authorized body. Always have an official stamp or authentication provided. When using the app, you do not have to visit an authority to have your 'Life Certificate' signed. Therefore you need a smartphone, your identification document with a chip and the QR code from the letter we send you every year.

Would you like to know more about the app or authorities that can sign the form? Visit:

>philipspensioenfonds.nl/en/certificateoflife



Important! If we do not receive the form in time, we are permitted to withhold payment of your pension.



You and your partner split up

How this affects the survivor's pension

If you and your partner split up after your retirement, your partner (who will then be your ex-partner) will be entitled to the survivor's pension after your death. This is called an 'extraordinary survivor's pension'. If, however, you and your ex-partner agreed on your retirement date to exchange the entire survivor's pension for a higher retirement pension, your ex-partner will not receive an extraordinary survivor's pension.

How this affects your retirement pension

If you and your partner get a divorce, your ex-partner will be entitled to half of the retirement pension that you accrued during your marriage or registered partnership. Other arrangements about your pension are also possible. However, you must record those arrangements in writing before the formalities surrounding the end of your relationship are finalised.

To find out more about how the termination of a relationship affects your pension, go to > philipspensioenfonds.nl/en/endrelationship



Tip! If you are in a relationship of unmarried cohabitation and you split up, or if you do not reside in the Netherlands and you split up, you must always de-register your partner with Philips Pensioenfonds using the 'Partner registration' form. This is necessary because we are not notified of this automatically. You can download this form from > philipspensioenfonds.nl/en/downloads

We do, however, receive automatic notification of the termination of a marriage or registered partnership in the Netherlands.

You enter into a relationship after you retire

If, after retiring, you marry, cohabit or enter into a registered partnership, your new partner will not receive a survivor's pension from Philips Pensioenfonds after your death. This is because you were living on your own on your retirement date and your survivor's pension was traded in for a higher retirement pension. This trade-in cannot be reversed.

If you had a partner on your retirement date and you thereafter enter into a new relationship, there is no entitlement to a survivor's pension for your new partner.





In the event of your death

After your death there is no further entitlement to a retirement pension, as this pension is for yourself, not for your surviving dependants. You may, however, have accrued a survivor's pension for your partner. And if your children are younger than 21 years of age, they will get an orphan's pension.

Do you reside in the Netherlands?

In that case the municipality will notify us of your death. This takes a few working days.

Do you reside abroad?

In that case your surviving dependants have to notify us in writing that you have died by sending a copy of the death certificate.


To find out more about survivior's pension of orphan's pension, go to

>philipspensioenfonds.nl/en/pensionforpartnerandchild



Please note! It is possible that the orphan's pension for your children is not paid up to the age of 21, but up to a different age.

If your employment with Philips ended before 1 April 1999, children will be eligible for an orphan's pension up to the age of 18. If they are in full-time education they will receive an orphan's pension up to the age of 27 at the latest.





1 More information

Visit our website to find out more

Detailed information for retirees can be found at > philipspensioenfonds.nl/en
You can also download brochures, forms, our annual report and information about the investments and funding ratio of Philips Pensioenfonds from the same website.

You can find your personal pension details in MijnPPF by logging on with your DigiD.

Go to MijnPPF



To keep informed about developments at Philips Pensioenfonds after your retirement, you can subscribe to our **digital newsletter Gener@ties** in MijnPPF under 'My details'.

Gener@ties provides you with quarterly updates on the financial position of Philips Pensioenfonds and pension matters in general.





Important! Do not share sensitive, personal information with us by email. You can do this safely in MijnPPF via 'Send a document'.

Where to go with your complaint?

You should be able to trust that your pension is in good hands with us. That is why we administer it carefully, and keep you well-informed about developments. Nevertheless, you might be unhappy with something. If you have a complaint on any subject, we urge to share it with us so we can find a solution together. Our Service Desk is the first point of contact, by phone, digitally (email or MijnPPF), by letter or in-person (meeting / video call).

Have you received a response from our Service Desk and are you unhappy with it? Then you can submit your complaint to the Complaints Committee of Philips Pensioenfonds. It consists of the Managing Director, the Investments Director and the Legal Advisor of the Board of Trustees of Philips Pensioenfonds. You can send your complaint to:

By post:

Philips Pensioenfonds

Attn. Complaints Committee

Postbus 80031

5600 JZ Eindhoven - The Netherlands

By email:

klachtencommissie.ppf@philips.com

The subject line should state: 'Attn. Complaints Committee'

What does your complaint say?

First of all, include a clear description of your complaint. Make sure you also include the date, your name, your client number and your address. To find out more about our complaints regulations, visit > philipspensioenfonds.nl/en/complaints







Contact details

If you have any questions about this e-brochure, do not hesitate to contact our Service Desk.

Tel.: +31 88 - 015 79 00 (open on working days from 9 a.m. to 5 p.m.)

E-mail: info@philipspensioenfonds.nl

This e-brochure has been prepared with all due care. The information which it contains is an abbreviated and simplified version of the pension plan rules. The pension plan rules are authoritative. They can be downloaded from >philipspensioenfonds.nl/en/downloads